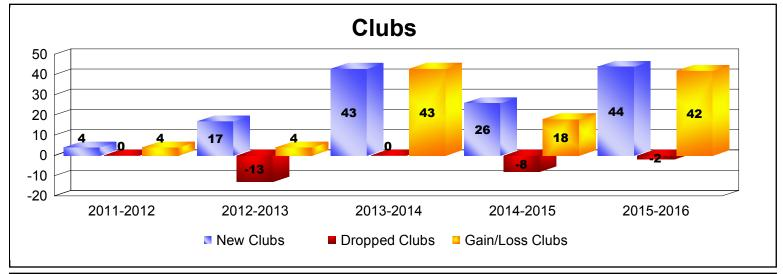
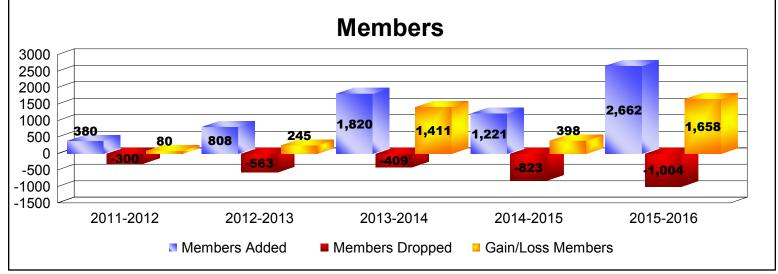
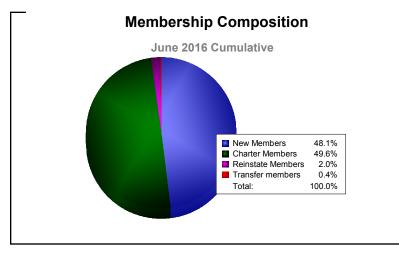
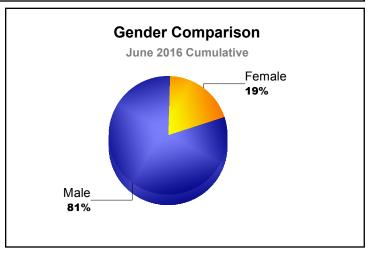
District 325B1 As of June 2016 Cumulative

Year	New Clubs	Dropped Clubs	Gain/ Loss Clubs	New Members	Charter Members	Reinstate Members	Transfer Members	Total Member Added	Total Members Dropped	Gain/ Loss Members
2011-2012	4	0	4	234	125	16	5	380	-300	80
2012-2013	17	-13	4	337	452	15	4	808	-563	245
2013-2014	43	0	43	746	1056	18	0	1820	-409	1411
2014-2015	26	-8	18	481	699	29	12	1221	-823	398
2015-2016	44	-2	42	1280	1320	52	10	2662	-1004	1658
Average	27	-5	22	616	730	26	6	1378	-620	758









MBR0065 Page 1 of 1 9/15/2016 10:44:57AM